

Gastroenterology & Hepatology Advanced Practice Providers

#### 2020 Third Annual National Conference

November 19-21, 2020

Red Rock Hotel - Las Vegas, NV







# **IBD** Surgeries

## Erin Darguzas, MSN, AGACNP-BC

Northwestern Medicine Chicago, IL

#### **Disclosures**

All faculty and staff involved in the planning or presentation of continuing education activities provided by the Annenberg Center for Health Sciences at Eisenhower (ACHS) are required to disclose to the audience any real or apparent commercial financial affiliations related to the content of the presentation or enduring material. Full disclosure of all commercial relationships must be made in writing to the audience prior to the activity. Staff at the Annenberg Center for Health Sciences at Eisenhower and Gastroenterology and Hepatology Advanced Practice Providers have no relationships to disclose.

#### **Disclosures**


### Erin Darguzas, MSN, AGACNP-BC

No financial relationships to disclose.









## **Objectives**

- Identify post operative management for IBD provider
- Key features of IBD Surgeries
- Indications for Surgery: UC and CD
- IBD Surgeries in the setting of UC
- IBD Surgeries in the setting of CD
  - Small bowel CD
  - Colonic CD



# Discussion Points for the IBD Provider and Patient

IBD meds postoperatively
Recent steroid use prior to surgery
Nutritional management
ERAS protocol
DVT prophylaxis
Ostomy management
Close postoperative outpatient clinic appointment

## Key Features to Identify in IBD Surgeries

- Type of Surgery
- Open vs Lap vs Robotic
- Type of Stoma
- Anastomotic technique
- Measurement of length of remaining SB
- Pathology
- Extent of resection



### **Ulcerative Colitis Quick Stats**

- Mortality rate related to severe attacks < 1%</li>
- Estimated 20-30% rate of colectomy in UC after 20 years
- It has been recommended that about 85% of patients who do not respond to conventional steroid treatment within 6 days of hospitalization should undergo colectomy

<sup>1.</sup> Langholz E. et al. *Gastroenterology*.1992;103:1444-1451. 2. Turner D et al. *Clin Gastroenterol Hepatol*. 2007;5:103-110. 3. Sica GS, Biancone L. *World J Gastroenterol*. 2013; 19(16): 2445-2448.

## Indications for Surgery in Chronic UC



#### **Emergency situations**

Fulminant disease activity unresponsive to maximal medical therapy

Toxic megacolon

Perforation

Hemorrhage

#### **Elective situations**

Disease activity refractory to medical therapy

Complications related to adverse effects of chronic medical therapy

Intestinal dysplasia or mass lesion

Cancer

Chronic disease

Growth retardation in children

# Surgical Management for Refractory Ulcerative Colitis

#### **Total Proctocolectomy with End Ileostomy:**

Option for those at risk for pouch failure, such as patients with impaired anal sphincter muscle, previous anoperianal disease, or limited physiologic reserve secondary to comorbid conditions.

#### 1-Step IPAA:

 Ileal pouch is made and anastomosed to the anus (Used less often in order to optimize nutritional status.

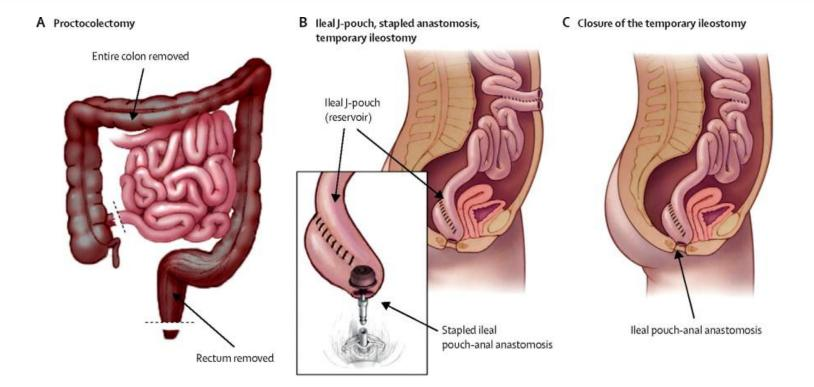
#### 2-Step IPAA:

- Total proctocolectomy with creation of Ileal Pouch Anal Anastomosis (IPAA)
- Reversal of ileostomy

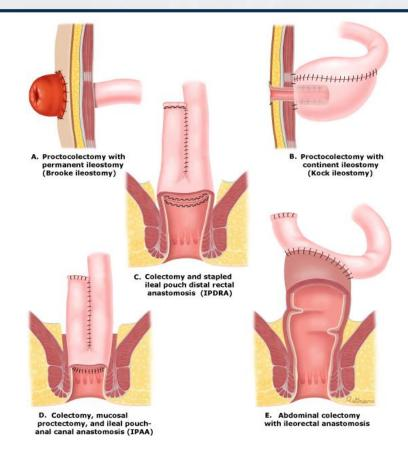
#### 3-Step IPAA:

- Abdominal colectomy with ileostomy
- Complete proctectomy with creation of IPAA
- Reversal of Ileostomy

# Surgical Management for Refractory Ulcerative Colitis



# Surgical Management for Refractory Ulcerative Colitis



## Complications of IPAA

#### **Short-term**

- Small-bowel obstruction 15%
- Pouch Leak
- Pelvic Sepsis 20%
- Anastomotic Stricture

#### Long-term

- Small bowel obstruction
- Anastomotic stricture 8-14% within 10 yrs
- Fistula of the pouch
- Pouch dysfunction
- Pouchitis 50% by 3-4 yrs
- Sexual dysfunction/Female infertility – 3x increased risk

## Crohn's Disease Quick Stats

- Surgical intervention is individualized
- Surgery rates over time: 1 year: 15% 5 yrs: 30% 10 yrs: 50%
- 5 years following initial surgery:
  - 80% endoscopic/radiologic recurrence
  - 50% clinical recurrence
- The most significant factor affecting postoperative CD recurrence was found to be smoking
- Fibrotic stricture of Crohn's Disease affects approximately half of all patients

<sup>1.</sup> Frolkis et al. Gastroenterology. 2013;145:996-1006. 2. Rieder F et al. Gastroenterology. 2017;152(2):340-350.e6.

<sup>3.</sup> Yamamoto T. World J Gastroenterol. 2005; 11:3971-3979.

### Indications for Surgery in Crohn's Disease

Bowel perforation

Intra-abdominal, retroperitoneal, or abdominal wall abscess refractory to nonoperative management

Gastrointestinal bleeding refractory to nonoperative management

Symptomatic fibrotic stricture causing intestinal obstruction

Enteric fistula refractory to medical therapy

Small bowel or colorectal cancer

Persistent inflammation refractory to medical therapy

Free or contained perforation of the small bowel

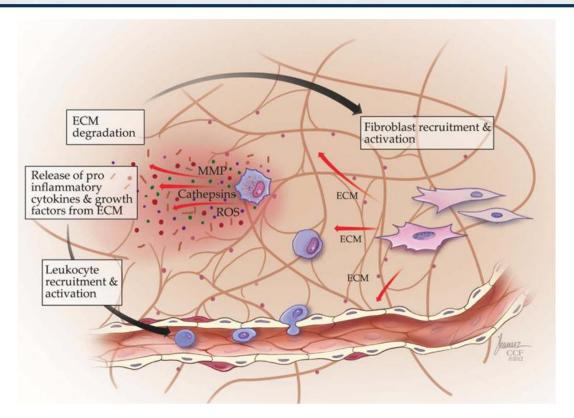
## Laparoscopic vs Open Abdominal Surgery

	Laparoscopic <sup>1,2</sup>	Open <sup>1</sup>
Surgery Time		<b>✓</b>
Return of Bowel Function	<b>✓</b> ✓	
Duration of Hospitalization	<b>✓</b> ✓	
Morbidity	✓ ✓	
Cost	✓	
Rate of disease recurrence	Results similar	

#### **Small Bowel Resection**

- The most common procedure is the ileocecal resection
- Indicated for short segment stricturing or fistulizing disease
- Recurrence of disease occurs most often proximal to the anastomosis after ileocolonic resection
- Gross inspection of margins

## Fibrotic Development in Crohn's Disease

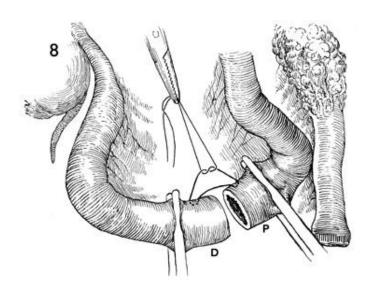


# Small Bowel Resection and Anastomotic Technique

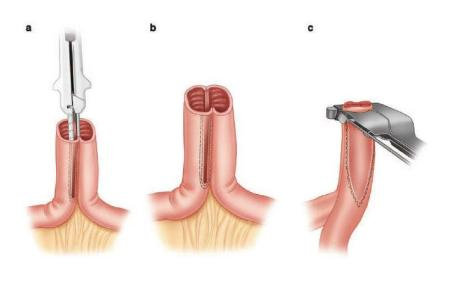
- End-to-end: bowel naturally reposition into it's normal orientation and often sutured end-to-end
- Side-to-side: unnaturally reconnected in an anti-peristaltic fashion and most often stapled
  - Quick resection time
  - Risk of fecalization leading to concern for bacterial overgrowth

## **Anastomotic Technique**

#### **End-to-end Anastomosis**



#### Side-to-side anastomosis



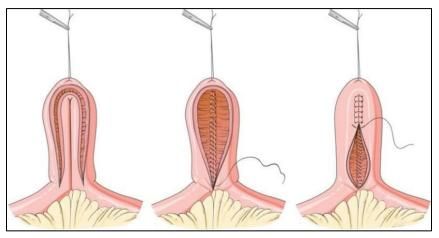
# Strictureplasty

#### Considerations:

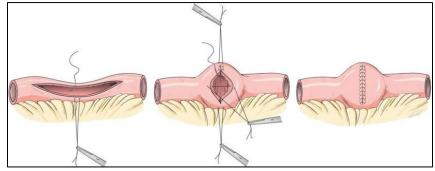
- Diffuse involvement of the bowel with multiple strictures
- Stricture in a patient who has undergone previous major resection of small bowel (>100 cm)
- Rapid recurrence of Crohn's Disease manifested as obstruction
- Stricture in a patient with short bowel syndrome
- Nonphlegmonous fibrotic stricture

# Type of Strictureplasty

#### Heineke-Mikulicz

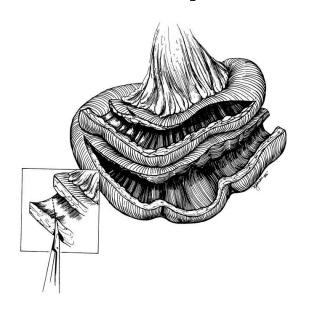


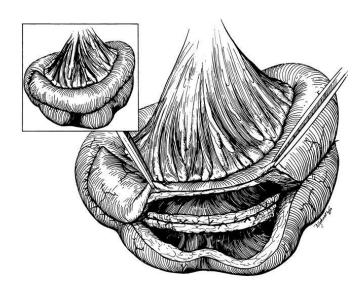
## **Finney**



# Type of Strictureplasty

## Side-to-Side Isoperistaltic (Michelassi)





# Complications of Strictureplasty

- Recurrence of stricture
- Abscess
- Fistula
- Obstruction
- Postoperative ileus

### Surgical Interventions: Colonic Crohn's Disease

- Identify extent of colonic involvement: pancolonic vs rectal sparing disease.
- Segmental colectomy: isolated CD of colon; colonic stricture.
- Total colectomy with ileorectal anastomosis:
  Colonic, rectal-sparing disease.
- Pancolonic CD: Total proctocolectomy with end ileostomy and proctectomy.

# Summary

- Reviewing post operative management before and after surgery is an essential role for the IBD provider.
- Surgical management of UC most often is curative, but routine monitoring by IBD provider is recommended.
- Surgical intervention for Crohn's Disease is individualized.

#### References

- 1. Langholz, E. Munkholm, P. Davidsen, M. Binder, V. Colorectal cancer risk and mortality in patients with ulcerative colitis. *Gastroenterology*. 1992; 103: 1444-1451
- 2. Turner, D. Walsh, CM. Steinhart, AH. Griffiths, AM. Response to corticosteroids in severe ulcerative colitis: a systematic review of the literature and a meta-regression. *Clinical Gastroenterology & Hepatology*. 2007; 5: 103-110.
- Cohen, JL. Strong, SA. Hyman, NH. et al. The Standards Practice Task Force American Society of Colon and Rectal Surgeons. Practice parameters for the surgical treatment of ulcerative colitis. Dis Colon Rectum. 2005; 48: 1997-2009.
- Frolkis et al. Gastroenterology 2013; 145: 996-1006
- 5. Tan et al. Laparoscopic Surgery for Crohn's Disease: A Meta-Analysis. *Disease of the Colon and Rectum.* May 2007; 50(5):576-585.
- 6. Sica, GS. Biancone, L. Surgery for inflammatory bowel disease in the era of laparoscopy. *World Journal of Gastroenterology.* 2013; 19(16): 2445-2448.
- 7. Yamamoto et al. Safety and efficacy of strictureplasty for Crohn's disease: a systematic review and meta-analysis. *Diseases of Colon and Rectum.* 2007; 50:1968-85
- 8. Basicmedical Key. Information retrieved Sept/20/2020 at <a href="https://basicmedicalkey.com/surgery-in-inflammatory-bowel-diseases/#CR19">https://basicmedicalkey.com/surgery-in-inflammatory-bowel-diseases/#CR19</a>.

#### References

- 9. Cima, R.R., Pemberton, J.H. Medical and surgical management of chronic ulcerative colitis. *Archives of Surgery.* 2005; 140(3):300.
- 10. Browning, SM, Nivatvongs, S. 1998
- 11. Gardiner, K.R., Dasari, B.V. Operative management of small bowel Crohn's disease. *Surgical Clinics of North America*. 2007; 87(3):587-610.
- 12. Rieder F, Fiocchi C, Rogler G. Mechanisms, Management, and Treatment of Fibrosis in Patients With Inflammatory Bowel Diseases. *Gastroenterology*. 2017 Feb; 152(2):340-350.e6.
- 13. Michelassi, F. Et al. Side-to-side isoperistaltic Strictureplasty in Crohn's Disease. *Annals of Surgery.* 2000 Sep; 232(3): 401-408.
- 14. Strong, S et al. Clinical Practice Guideline for the Surgical Management of Crohn's Disease. *Diseases of the Colon and Rectum.* 2015 Nov; 58(11): 1021-1036.
- 15. Lee, Y. et al. A laporascopic approach reduces short term complications and length of stay following ileocolic resection in Crohn's Disease: an analysis of outcomes from the NSQIP database. *Colorectal Disease*. 2012 May;14(5):572-7.
- 16. The ASCRS Textbook of Colon and Rectal Surgery, 3e > Chapter 55. Intestinal Stomas

#### References

- 18. Constantinos, S. et al. A meta-analysis comparing conventional end-to-end anastomosis vs other anastomotic configurations after resection in Crohn's Disease. *Diseases of Colon & Rectum.* 2007 Oct; 50(10): 1674-1687.
- 19. Rieder, F. et al. Crohn's Disease complicated by strictures: a systematic review. *Gut.* 2013 Apr; 62(7): 1072-1084.
- 20. Zurbuchen et al, Lang Arch Surgery (2013)
- 21. Ordás, Ingrid, Eckmann, L. et al. Ulcerative Colitis. The Lancet. 2012 Nov; 380(9853): 1606-1619.
- 22. Bernell, O. et al. Recurrence after colectomy in Crohn's Colitis. *Diseases of Colon & Rectum*. 2001; 44(5): 647-654.
- 23. Yamamoto T. Factors affecting recurrence after surgery for Crohn's Disease. *World Journal of Gastroenterology*. 2005; 11:3971-3979.
- UpToDate. Surgical Options for Ulcerative Colitis. Graphic 52597 Version 1.0. Retrieved October 5, 2020.